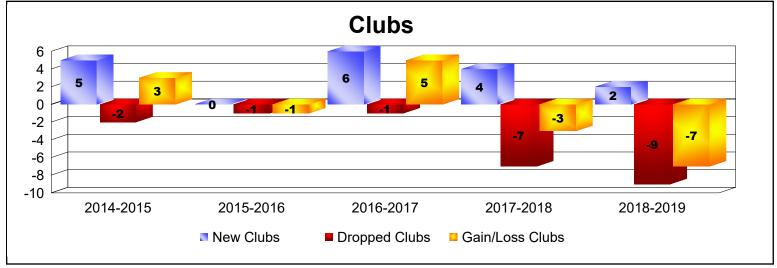
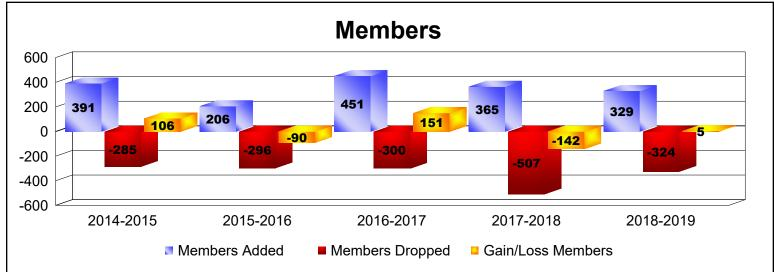
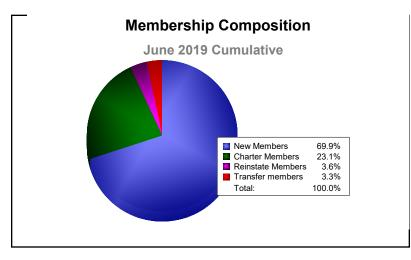
District 4 L6

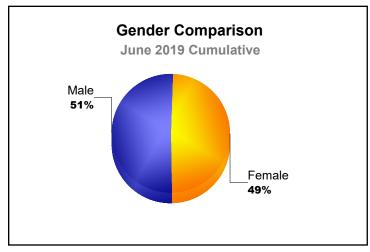
As of June 2019 Cumulative

Year	New Clubs	Dropped Clubs	Gain/ Loss Clubs	New Members	Charter Members	Reinstate Members	Transfer Members	Total Member Added	Total Members Dropped	Gain/ Loss Members
2014-2015	5	-2	3	201	171	11	8	391	-285	106
2015-2016	0	-1	-1	185	7	7	7	206	-296	-90
2016-2017	6	-1	5	264	156	22	9	451	-300	151
2017-2018	4	-7	-3	208	129	18	10	365	-507	-142
2018-2019	2	-9	-7	230	76	12	11	329	-324	5
Average	3	-4	-1	218	108	14	9	348	-342	6









MBR0065 Page 1 of 1 10/23/2019 1:29:16PM